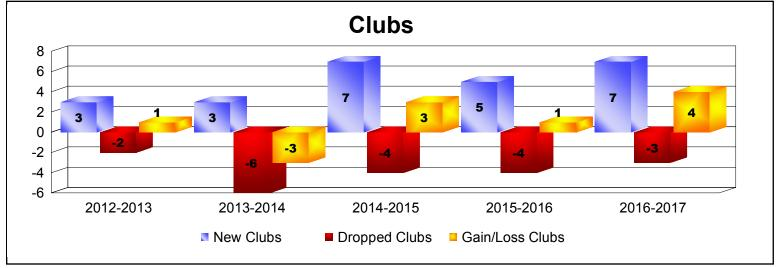
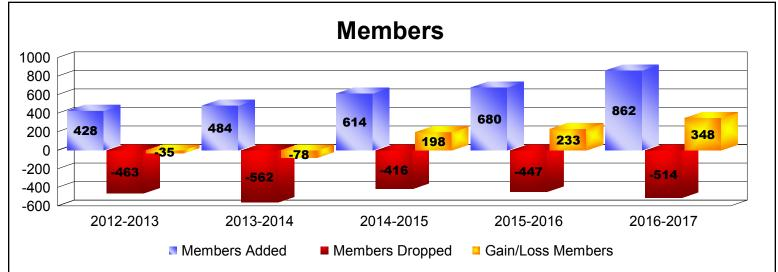
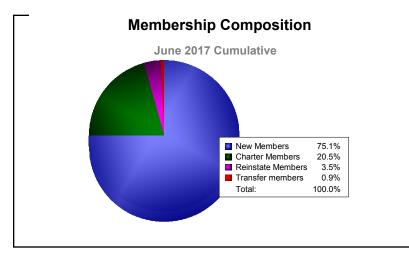
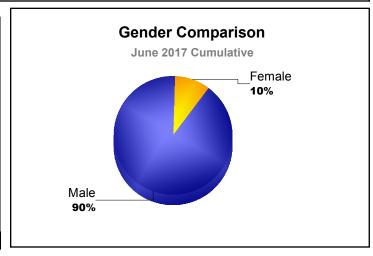
District 324A3 As of June 2017 Cumulative

Year	New Clubs	Dropped Clubs	Gain/ Loss Clubs	New Members	Charter Members	Reinstate Members	Transfer Members	Total Member Added	Total Members Dropped	Gain/ Loss Members
2012-2013	3	-2	1	307	68	41	12	428	-463	-35
2013-2014	3	-6	-3	357	85	32	10	484	-562	-78
2014-2015	7	-4	3	423	182	6	3	614	-416	198
2015-2016	5	-4	1	517	111	42	10	680	-447	233
2016-2017	7	-3	4	647	177	30	8	862	-514	348
Average	5	-4	1	450	125	30	9	614	-480	133









MBR0065 Page 1 of 1 7/21/2017 12:50:25PM